



3

GUARDIANS TM 60-240 Fire resisting roller shutter doors are purposely designed for kiosks, kitchen and office environments. The FIRE-TM is designed to give up to 120 minutes of fire protection, with a multitude of fixing options certified and available to satisfy the current fire regulations. The shutters are constructed to Warrington Fire Research Centre WARRES No 145904, the test is in accordance with clause 8 of BS476 part 22:1987.

IMAGE INFORMATION - SHOWN HERE IS THE FRTM-120 MODEL FIRE RESISTANT ROLLER SHUTTER MODEL. NUMBERED ITMES 1, CONNECTION TO FIRE ALARM. 2, CONTROL UNIT..3, UPS BATTERY BACKUP UNIT. 4, 13AMP FUSED SPUR. 5, KEYSWITCH. OPERATOR.

FOR ILLUSTRATION PURPOSES ONLY A SECTION OF THE COIL CASING IS SHOWN.

© GUARDIAN INDUSTRIAL DOORS 2007 - ALL RIGHTS RESERVE



MAX SIZE - 4m w x 2m h APPROX NEAT APPERANCE RANGE OF ACTIVATION OPTIONS INCLUDING - LOCAL HEAT / SMOKE DETECTOR - FIRE ALARM RELAY

> STAGED CLOSING BATTERY BACKUP



Fire resisting roller shutter doors are purposely designed for kiosks, kitchen and office environments. Where the need for an aesthetically pleasing solution are paramount. The FIRE-TM120 is designed to give up to 120 minutes of fire protection, with a multitude of fixing options certified and available to satisfy the current fire regulations. The shutters are constructed to Warrington Fire Research Centre WARRES No 145904, the test is in accordance with clause 8 of BS476 part 22:1987.

Max Size - 4m w x 2m h APPROX

# MODES OF ACTIVATION

FIRE RELAY - Principally the commonly used means of release, the characteristics mimic the use of the solenoid on the conventional fire shutter, again linked to the fire alarm, the shutter rather than closing manually through the gearbox will of course be powered down. The unit will require a maintained supply; if this is not possible a separate battery back up unit can be provided.

FUSEIBLE LINK RELEASE - On activation the link, which is a soldered link, separates and releases at 68 degrees centigrade, in effect the temperature release of the link creates a signal to the relay which in turn powers the door down. Again if there is no facility for a maintained supply the battery back up unit must be used.

AUDIO VISUAL WARNING (FDI) Principally this unit is designed to delay the closing of the fire shutter; generally the fire alarm is linked to the audio visual unit and from the audio visual unit straight into the key switch. There is no need for a separate relay; there is already a relay in the FDI. On activation from the fire alarm the unit starts to "flash & sound", this unit contains a programmable timer which effectively delays the signal to the relay in the panel to close the door.

# SPECIFICATION

CURTAIN - Constructed from a 50mm flat / 75mm curved steel scroll laths interlocked with steel end locks and galvanised double formed bottom rail. (50mm flat steel lath max size of 2.5m w)

BARREL - Manufactured from mild steel tube, tube size varies based on the overall width and height of the curtain and the gauge of laths. The tube wall thickness varies dependant on the width of the shutter, at the drive end of the barrel is the specially adapted 240 volt tubular motor and at the non drive end the barrel is supported by an 18mm bright steel shaft which in turn is attached to a high speed roller bearing assembly the complete assembly is then attached to steel end plates.

SIDE GUIDES - Constructed from 50mm or 63mm galvanised guide mounted on 75mm x 50mm galvanised steel angles.

HOOD - Formed from 20sg steel sheet, this in turn is fastened to the structure through slotted holes to allow for expansion. Dependant on the fire rating of the shutter (i.e. 1HR, 2HR) and the size of the opening, the shutter could require a hood support bracket.

FINISH OPTIONS - The curtain and guides are galvanised, angles, barrel and end plates are painted. A paint finish using a polyester powder coating system is available, the colour to a BS 4800 or RAL number.

OPERATION - Electrically operated 1PH tubular motor and push button.

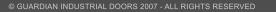
# **OPTIONAL EXTRAS**

Powder coated finish to any BS or RAL number Battery Backup Key switch operation (FDI) Audio Visual Warning panel Staged closing Heat Detector Unit Smoke Detector Unit Key Switch





(FDI) Audio visual panel FPC03 (FDI) Audio visual panel EMC3B







GUARDIANDOORS.COM 0800 783 6602

ROLLER SHUTTERS - SECTIONAL OVERHEAD DOORS - INSULATED DOORS - FOLDING DOORS STEEL DOORS - FIRE RATED DOORS - SECURITY DOORS - SLIDING GATES - HIGH SPEED DOORS

# E60-240 Specification

L20 DOORS/ SHUTTERS/ HATCHES 610 ROLLER SHUTTER DOORS REFERENCE: GUARDIAN E60 -240 COMMERCIAL FIRE SHUTTER

# Dimensions

Maximum size approx 28 sqM See size charts for more info. **Shutter weight**: 35 kg/m<sup>2</sup> of door opening.

# Performance

Fire performance: up to E240 mins fire integrity BS 476: Part 22 (1987).

CE-marked 01 May 2005: Product Standard BS EN 1634-1 (2000) - Manufacture and installation.

BS EN 12604 (2000) Mechanical aspects - Requirements.

BS EN 12453 (2001) Safety in use of power operated doors - Requirements.

# **Release Mechanisms:**

Fire relay and key switch (requires maintained supply, battery back up needed if no maintained supply. Fire relay, key switch and fusible link if no fire alarm.

Alternatively advanced FDI panel with combined heat and smoke detector.

**Fire Relay:** FDI basic Principally the commonly used means of release, A volt free signal is required from the fire alarm. This connects to our FDI or fire door interface basic unit. Upon activation shutter powers into the closed position.

**Fusible Link Release:** On activation, the link which is a soldered link, separates and releases at 64 degrees centigrade, in effect the temperature release of the link creates a signal to the relay which in turn powers the door down.

Advanced Fire Door interface panel Audio Visual Warning (FDI advanced): Principally this unit is designed to delay the closing of the fire shutter and give two stages to the close cycle; generally the fire alarm is linked to the audio visual unit and from the audio visual unit straight into the key switch. There is no need for a separate relay: there is already a relay in the FDI advanced. On activation from the fire alarm the unit starts to "flash & sound", this unit contains a programmable timer which effectively delays the signal to the relay in the panel to close the door. Tow types are available see full data sheet for more information.

# Arrangement

Vertical roller shutter for face/reveal fixing.

Barrel Mild steel tube finished with one coat rust inhibitive primer.

End Plates 3mm-6mm (depending on curtain size/weight) mild steel plates finished with one coat rust inhibitive primer.

**Curtain** Interlocking galvanised steel laths, 75mm in depth, with solid curved profile restrained laterally by endlocks riveted to both ends on alternate laths. Alternatively a 50mm flat lath is available, to smaller sizes.









CUARDIAN INDUSTRIAL DOORS

ROLLER SHUTTERS - SECTIONAL OVERHEAD DOORS - INSULATED DOORS - FOLDING DOORS STEEL DOORS - FIRE RATED DOORS - SECURITY DOORS - SLIDING GATES - HIGH SPEED DOORS

GUARDIANDOORS.COM

0800 783 6602

**Guides** Constructed from 50mm or 63mm galvanised guide mounted on 75mm x 50mm galvanised steel angles. Slotted guides and punched bottom hole to allow for expansion requirements. Nylon washers will be required for fixing detail.

**Bottom Rail** Steel angle reinforcing rail of adequate size forming an inverted 'T'. Coil Casing BS EN 12453 1.2mm galvanised sheet steel coil casing as standard.

Finish Standard finish is galvanised steel curtain and guides with non-galvanised components lacquered.

Door curtain, guides and coil casing can be supplied BS EN 12206-1 polyester powder coated (PPC) to our standard BS and RAL colour range Normal powder coverage of 40 microns. Non-standard colours are available on request - this may increase **lead time and cost** 

**Operation** 240 Volt single-phase operator with low voltage GUARDIAN Fireman Keyswitch (24Volt), supplied with manual override for use in the event of emergency opening. Controlled through the Guardian (FDI) Control Panel linked to the fire alarm system, allowing the shutter to open/close through an auxiliary signal, with the option of an essential supply or battery backup package.

NB. Must be fitted to a 13amp rated / non-switched, fused, maintained spur unit.

### Accessories

Battery Back Up Unit: Principally the tube motor fire shutter requires a maintained supply. If this cannot be achieved then effectively the shutter will require a battery back up unit. If under fire conditions there is a power failure, the shutter must have a means of ensuring closure, the unit provided will give the facility for at least one operation under fire conditions.

Colour Range Any BS or RAL reference

Manufacturer GUARDIAN INDUSTRIAL DOORS 45 Progress Road Leigh On Sea Essex, SS9 5PR Tel: 01702 512424. Fax: 01702 510015. Email: mail@guardiandoors.com Web: www.guardiandoors.com











GUARDIANDOORS.COM 0800 783 6602



ROLLER SHUTTERS - SECTIONAL OVERHEAD DOORS - INSULATED DOORS - FOLDING DOORS STEEL DOORS - FIRE RATED DOORS - SECURITY DOORS - SLIDING GATES - HIGH SPEED DOORS

# Fire Shutters & Curtains Fire Products Structural Recommendation

The structure supporting the rolling door-set must be a fire resistant separating element (to B.S. 476: part 20,21,22: 1987), having a fire resistance greater or equal to that required of the door-set itself. It must be capable of supporting the door-set for the required fire resistance period without compromising the fire performance of the door-set.

In addition, consideration must be given to the loads imposed by the various door-set components, i.e. endplates and barrel support brackets.

It is recommended, that a critical temperature of 400 0C and steel sections with an Hp/A value below 230m –1 are used for designing fire resistant steel supporting sections.

Where rolling shutters are fixed to masonry supporting elements, the masonry elements must be capable of providing a fire resistance in terms of the insulation, integrity and load bearing capacity criteria of B.S. 476: Part 21: 1987 equal to or greater than the fire resistance rating (integrity) of the rolling shutter assembly.

Shutters fitted to a timber stud partition / steel framed partitions are acceptable for up to 60 minutes fire resistance, to a tested opening size of 2750mm wide X 3250 high. The opening must be capable of carrying the weight of the shutter and be equal or greater than the fire resistance of the roller shutter assembly.

Safety Bearings (Fire Shutters) – Risk Assessment Effectively if the sole intended use of the shutter is as a "fire shutter" i.e. the shutter will be in the closed position, or, it will remain in the open position and close only under fire conditions then a safety bearing would not be required. If however the shutter is also to be used in a conventional manner, then there must be a consideration that under safe working practises and Health & Safety in the work place "all upward moving doors must be provided with an effective means of protecting them from falling back and causing injury".





# **Fire Alarm Requirements**



E60-240 Tube motor fire shutters

The relay provided by Guardian requires a normally open volt free signal going closed on fire.


# E240 Fire shutters

The solenoid unit requires a 24volt D.C. signal (0.5 amps on activation) Audio Visual unit requires a normally open volt free signal going closed on fire.

If you have any queries, please do not hesitate to contact our

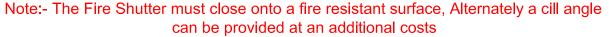
technical department.

Constructionline

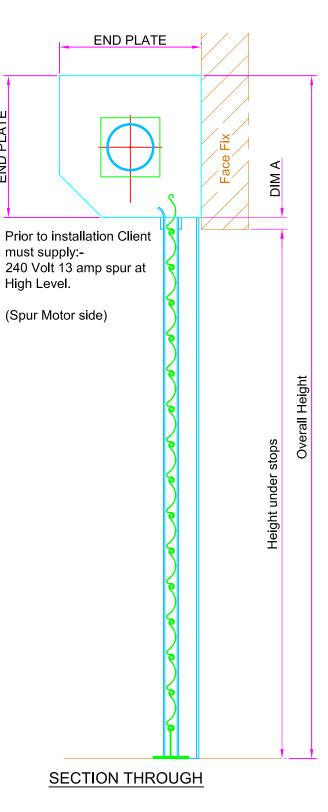


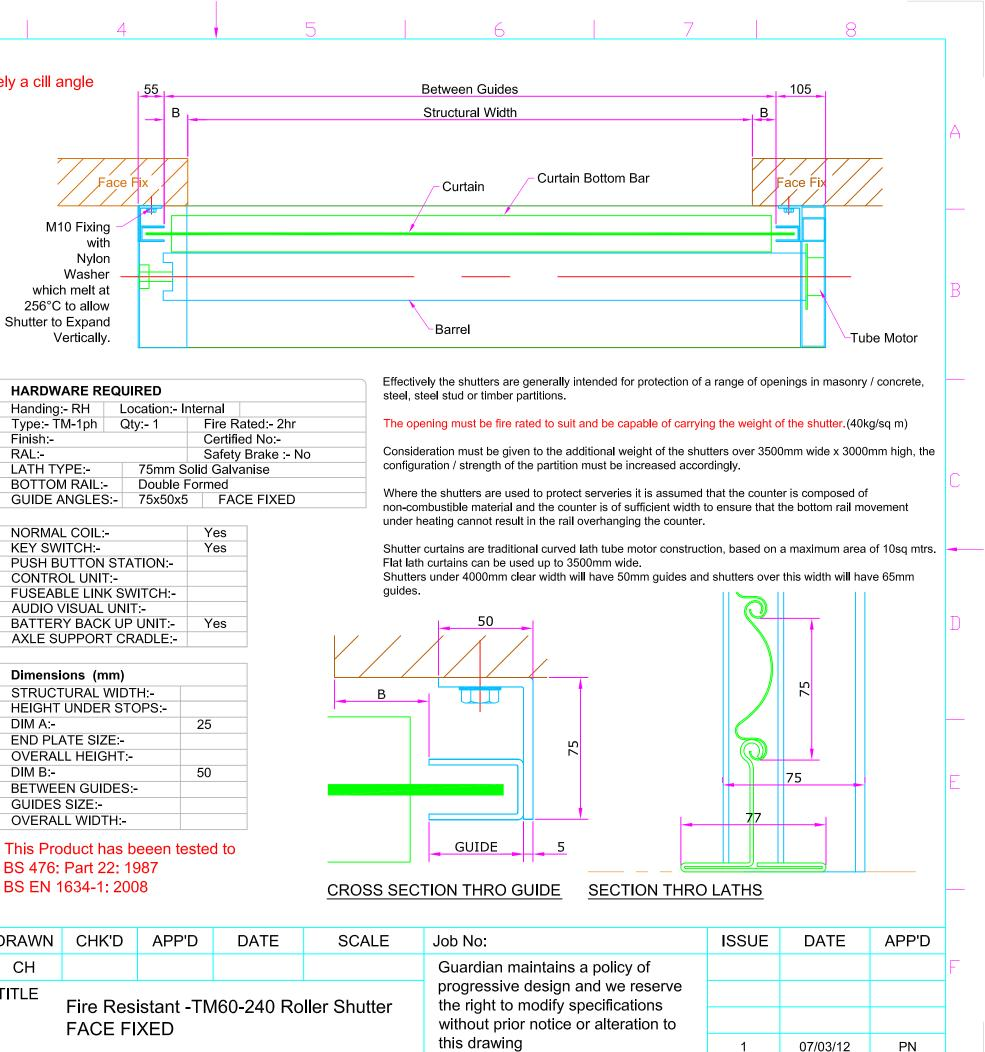






END PLATE



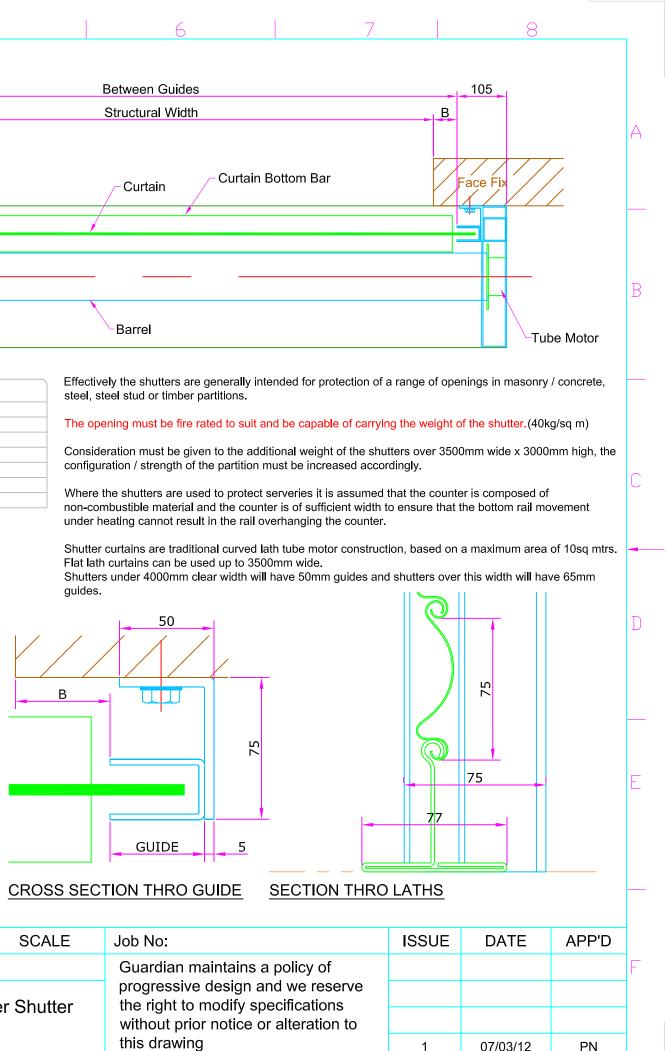


HARDWARE RE	QUIRED					
Handing - RH	Location - I	nternal				
Type:- TM-1ph	Qty:- 1	Fire R	ated:- 2hr			
Finish:-		Certified No:-				
RAL:-		Safety	/ Brake :- No			
LATH TYPE:-	75mm S	75mm Solid Galvanise				
BOTTOM RAIL:-	Double F	ormed				
GUIDE ANGLES	- 75x50x5	FA0	CE FIXED			

NORMAL COIL:-	Yes
KEY SWITCH:-	Yes
PUSH BUTTON STATION:-	
CONTROL UNIT:-	
FUSEABLE LINK SWITCH:-	
AUDIO VISUAL UNIT:-	
BATTERY BACK UP UNIT:-	Yes
AXLE SUPPORT CRADLE:-	

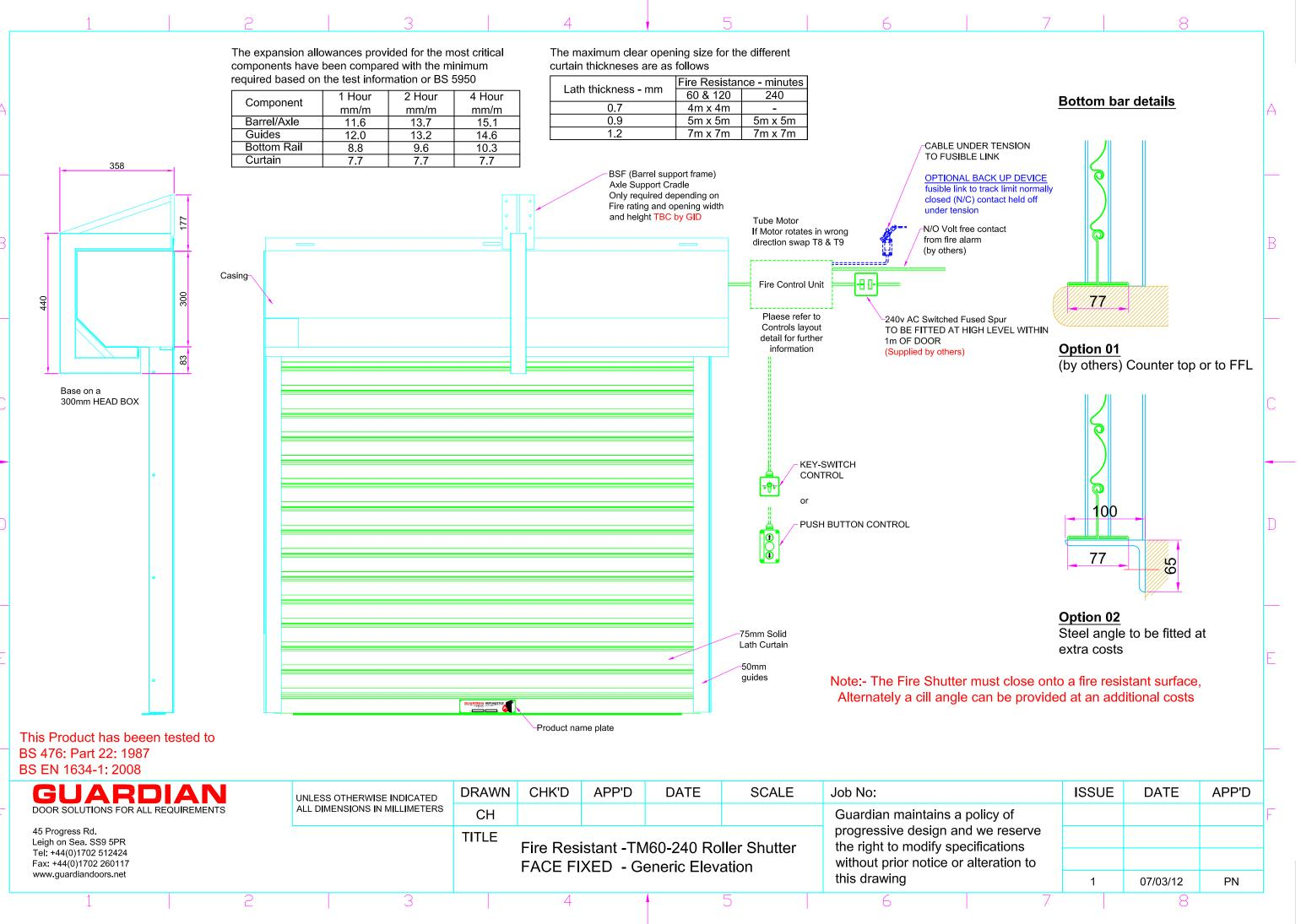
Dimensions (mm)	
STRUCTURAL WIDTH:-	
HEIGHT UNDER STOPS:-	
DIM A:-	25
END PLATE SIZE:-	
OVERALL HEIGHT:-	
DIM B:-	50
BETWEEN GUIDES:-	
GUIDES SIZE:-	
OVERALL WIDTH:-	

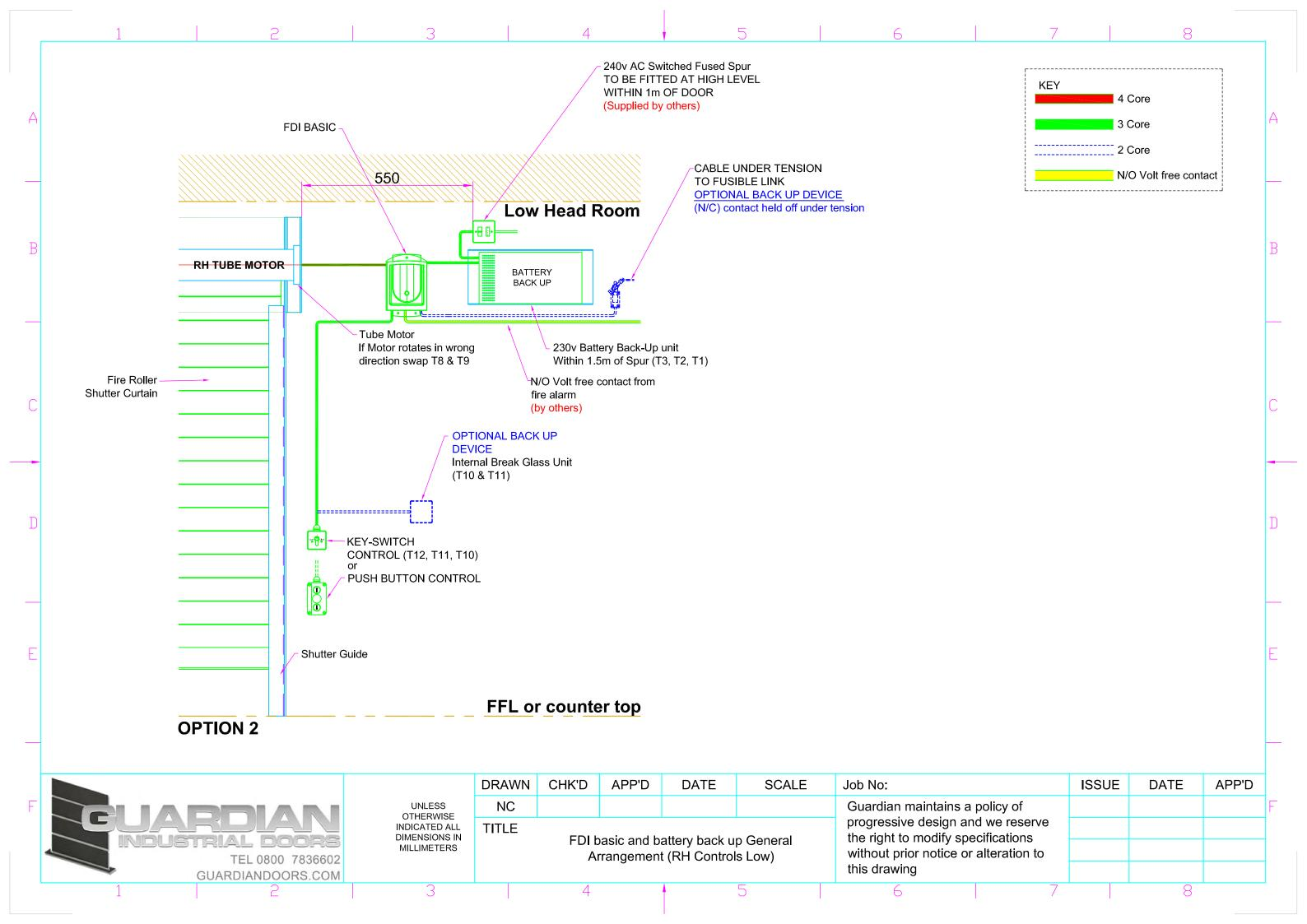
BS 476: Part 22: 1987 BS EN 1634-1: 2008

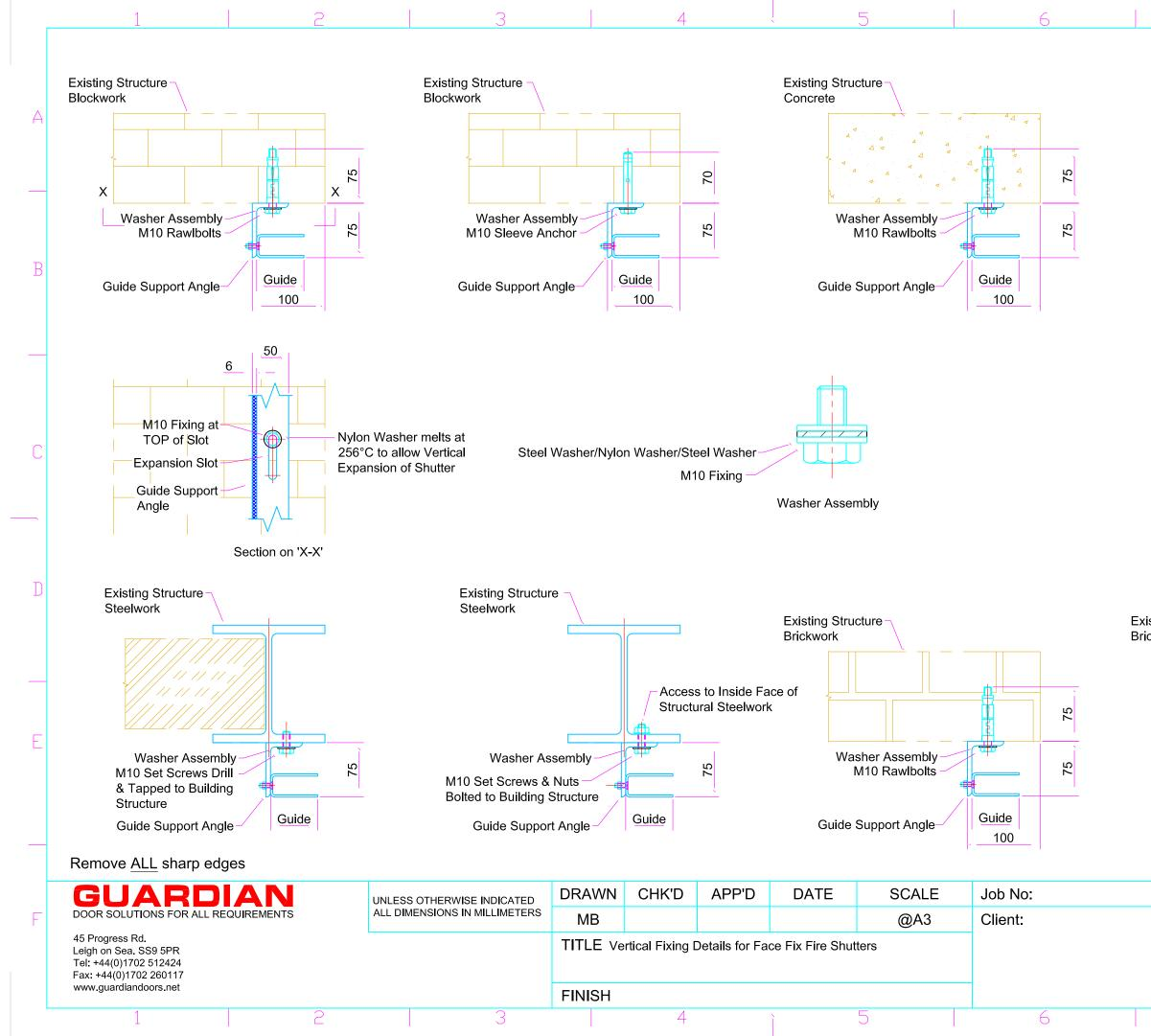


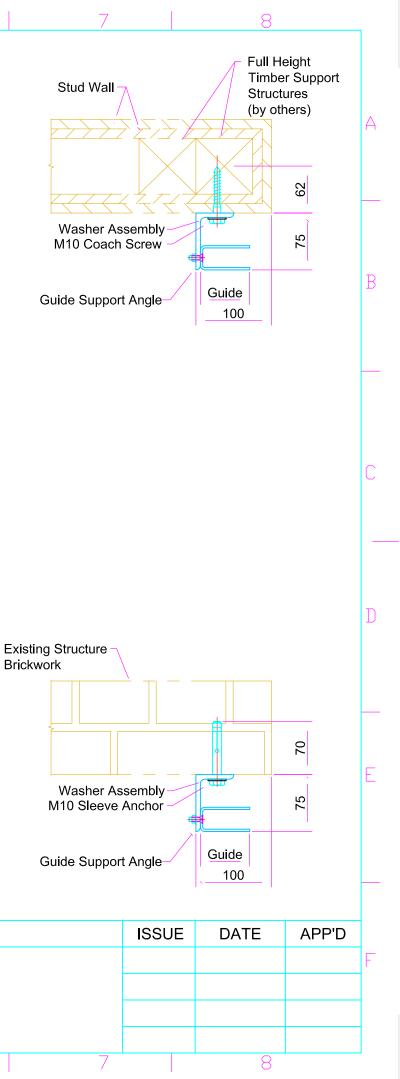
8

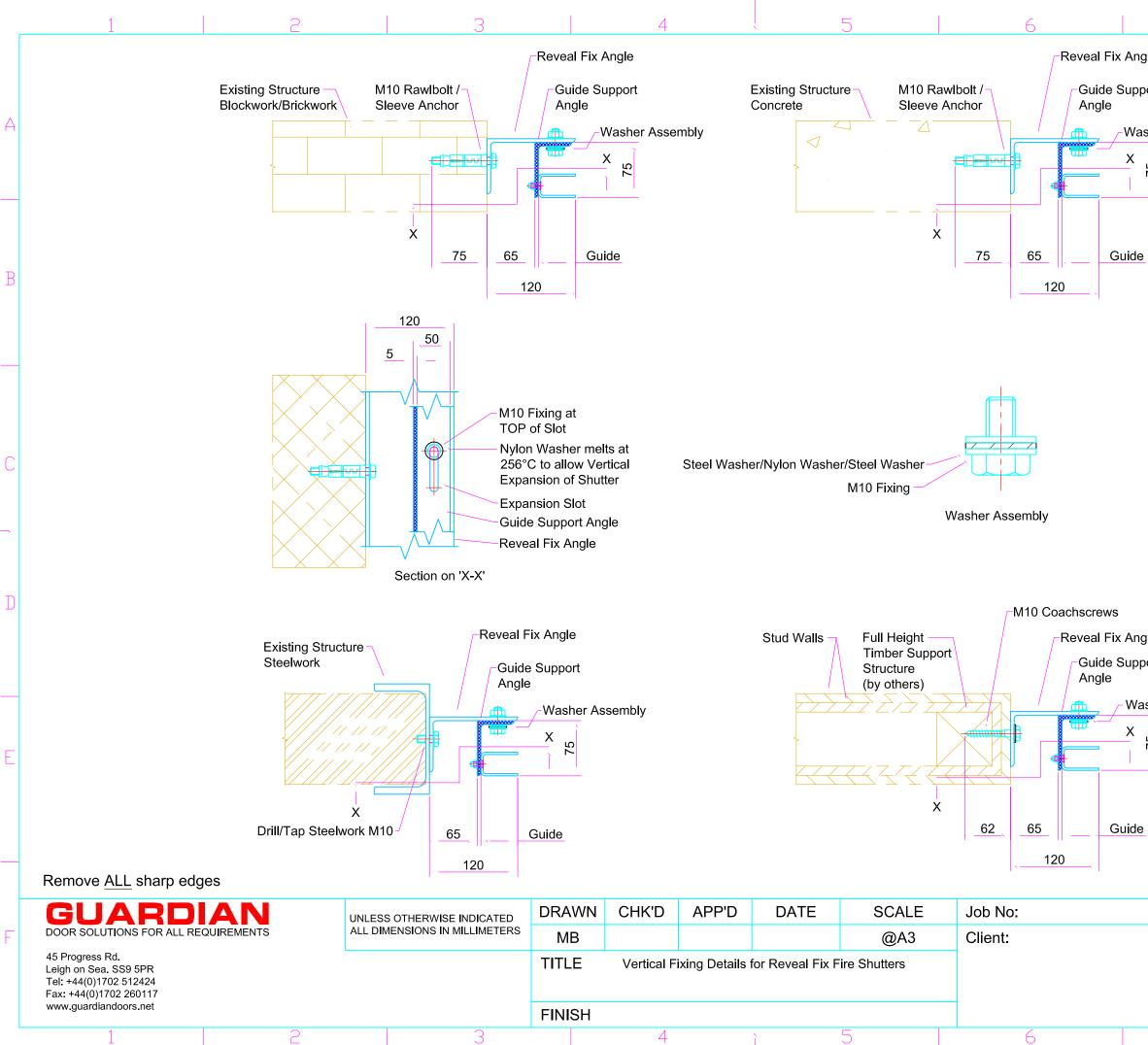
	<b>GUARDIAN</b>		UNLESS OTHERWISE INDICATED ALL DIMENSIONS IN MILLIMETERS	DRAWN	CHK'D	APP'D	DATE	SCALE	Job No:	
-	DOOR SOLUTIONS FOR ALL REQUIREMENTS			СН					Guardian maintains a p	
	45 Progress Rd. Leigh on Sea. SS9 5PR Tel: +44(0)1702 512424 Fax: +44(0)1702 260117 www.guardiandoors.net			TITLE	Fire Resistant FACE FIXED		/160-240 Rc	oller Shutter	progressive design and w the right to modify specific without prior notice or alte this drawing	
	1	2	3		4			5	6	











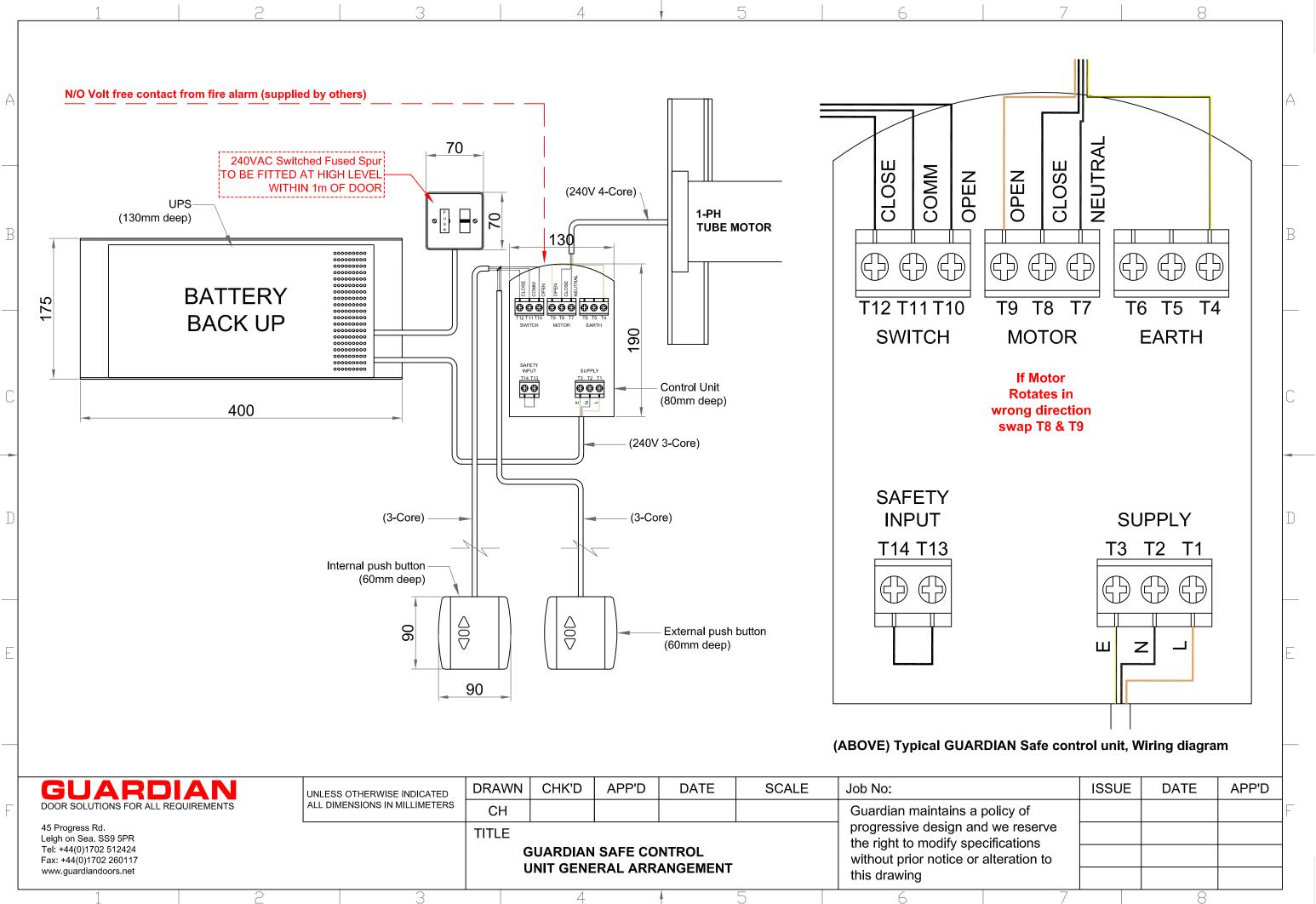
ſ

F

7		8		_
ngle				
pport				
/asher Assembly				А
75				
de				T
				В
				С
ngle				D
pport				
Vasher Assembly				
75				E
<u> </u>				
le				
				_
	ISSUE	DATE	APP'D	
				F

8

			1	I	2		3	4			5 I		6		7		 B	
			-		_	1				'	- 1						-	
	A	4																A
					-													
	_	-											90					_
	E	3																В
	_	-										[						-
	~				00										78			
E P P P P P P P P P P P													$\bigcirc$		~			U
E B B B B B B B B B		-					W -											
E B B R W B B B B R W CHK'D APP'D D ATE SCALE Job No: ISSUE D ATE D B V B C C C C C C C C C C C C C C C C C	E	כ					-											D
E B B R WILLESS UULESS UULES												φ	)	•				
F       UNLESS OTHERWISE INDICATED ALL DICATED ALL	_	-			<u>† </u> W									28				-
F       ONLESS OTHERWISE INDICATED ALL DMENSIONS IN MILLIMETERS       NC       11.10.13       Guardian maintains a policy of progressive design and we reserve the right to modify specifications without prior notice or alteration to this drawing       Image: Control of this drawing	E											-1						E
F       OULESS OTHERWISE INDICATED ALL DMENSIONS IN MILLIMETERS       NC       11.10.13       Guardian maintains a policy of progressive design and we reserve the right to modify specifications without prior notice or alteration to this drawing       Image: Control of this drawing       Image: Control of																		
Image: Properties of the constraint	_																	_
GUARDIANDOORS.COM								CHK'D	APP'D		SCALE				ISSL	IE DATE	APP'D	4_
GUARDIANDOORS.COM this drawing	F					<b>RS</b> 6602	UNLESS OTHERWISE INDICATED ALL DIMENSIONS IN MILLIMETERS	GUARD	ian fdi e			progre the ric witho	essive desigr ght to modify ut prior notice	and we reserv specifications	e			
1 2 3 4 5 6 7 8			1				3	4			5	this d	rawing 6		7		8	



	GUAR		UNLESS OTHERWISE INDICATED	DRAWN	RAWN CHK'D		DATE	SCALE	Job No:			
-	DOOR SOLUTIONS FOR AL		ALL DIMENSIONS IN MILLIMETERS	СН					Guardian maintain	• •		
	45 Progress Rd. Leigh on Sea. SS9 5PR Tel: +44(0)1702 512424 Fax: +44(0)1702 260117 www.guardiandoors.net					SAFE CONTROL RAL ARRANGEMENT			progressive design and we the right to modify specifica without prior notice or alter this drawing			
-	1	2	3		4		A	5	6			